
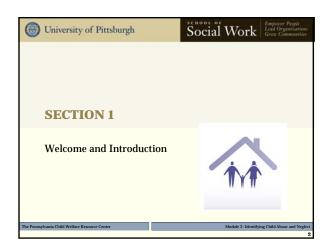
Empower People Lead Organizations Grow Communities

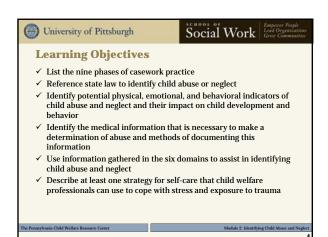





University of Pittsburgh	Social Work Empawer People Lead Organizations Grew Communities
Agenda  ✓ Welcome and Introduction  ✓ Legal Definitions: Why we do  ✓ Indicators of Abuse and Negl  ✓ Interacting with Medical Pro  ✓ The Six Domains  ✓ Traumatic Stress and Self-car  ✓ Summary	ect fessionals
The Pennsylvania Child Welfare Resource Center	Module 2: Identifying Child Abuse and Neglect

### School of Social Work

Empower People Lead Organizations Grow Communities



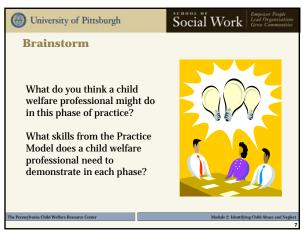


University of Pittsburgh	Social Work Empawer People Lead Organizations Grew Communities
PA Child Welfare P	ractice Model
The Practice Model provides:  A consistent basis for decision making  Clear expectations of outcomes  Shared values and ethics  A principled way to evaluate your skills and performance	GETTING TO POSITIVE OUTCOMES For Promagnicania's Consistency Youth's and Facinities  PAS  WILLIAMS WIL
The Pennsylvania Child Welfare Resource Center	Module 2: Identifying Child Abuse and Neglect

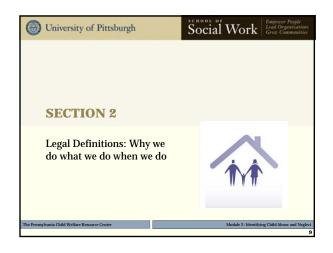
### SCHOOL OF **Social Work**

Empower People Lead Organizations Grow Communities

The Pennsylvania Child Welfare Resource Center



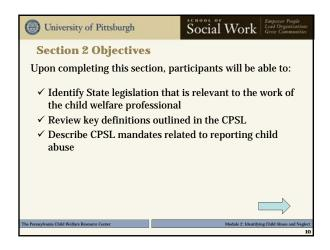


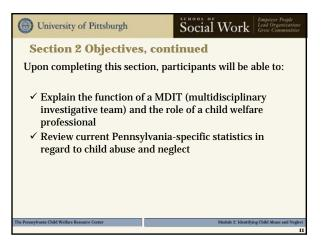







Empower People Lead Organizations Grow Communities

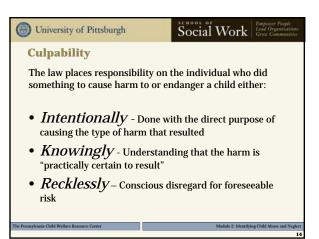




University of Pittsburgh	Social Work Empawer People Lead Organizations Grew Communities
Two Components  A Child	
The Pennsylvania Child Welfare Resource Center	$\label{eq:Module 2: Identifying Child Abuse and Neglect} Module 2: Identifying Child Abuse and Neglect                                    $

Empower People Lead Organizations Grow Communities

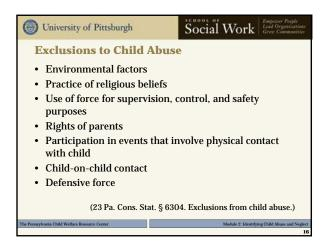


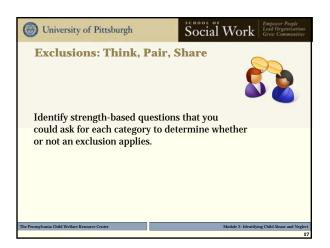


Social Work Emparer People Lead Organizations Grew Communities		
<b>Definition of Child Abuse - Activity</b>		
What does your assigned category cover?		
<ul> <li>Pay attention to key terms such as:</li> </ul>		
Causing		
Contributing to		
Creating a reasonable likelihood		
• Act/Failure to act		
• Recent act/Recent failure to act		
<ul><li>Define other key terms (refer to glossary):</li></ul>		
Bodily injury		
Serious mental injury		
<ul> <li>Sexual abuse or exploitation</li> </ul>		
• Serious physical neglect		
Module 2: Identifying Child Abuse and Neglect 15		

## School of Social Work


Empower People Lead Organizations Grow Communities







University of Pittsburgh	Social Work   Lead Organizations   Grave Communities	
Reporting Suspected Child Abuse: Pre-Work Review		
Key Points:  • Two types of reporters		
Basis to report     How to report		
Protections for reporters     Penalties for failure to reporters	ort	
Child welfare professional's role		
The Pennsylvania Child Welfare Resource Center	Module 2: Identifying Child Abuse and Neglect 18	

Empower People Lead Organizations Grow Communities







Empower People Lead Organizations Grow Communities

The Pennsylvania Child Welfare Resource Center

University of Pittsburgh

Written Notice of Investigation

Written notice shall be given to the subject within 72 hours following oral notification, unless delayed as provided in subsection (m).

• (m) Delay of notification.--The notice under subsection (l)(2) may be reasonably delayed, subject to the following:

• (i) If the notification is likely to:

– (i) threaten the safety of a victim, a subject of the report who is not a perpetrator or the investigating county agency worker;

– (ii) cause the perpetrator to abscond; or


– (iii) significantly interfere with the conduct of a criminal investigation.

(23 Pa. Cons. Stat. § 6368 (m). Investigation of reports.)

University of Pittsburgh	Social Work   Lead Organizations Grow Communities
<b>Components of Investig</b>	ation
<ul> <li>Determination of safety or rother child if remain in hon</li> </ul>	3
<ul> <li>Determination of the nature condition listed in report</li> </ul>	e, extent and cause of any
<ul> <li>Action necessary to provide other child in household</li> </ul>	for safety of child or any
<ul> <li>Photographic identification child in household</li> </ul>	of the child or any other
Communication with the de-	epartment
(23 Pa. Cons. Stat	t. § 6368. Investigation of reports.)
I D I I CHILINGE D C .	MALLOTT WELL-CHILDS IN A

University of Pittsburgh	Social Work Empurer People Lead Organizations Grow Communities	
Investigative Actions		
Provide or arrange for services necessary to protect child during investigation		
If bodily injury is present the county may require a medical examination		
Where there is reasonable cause to suspect a history of abuse or current abuse additional medical tests can be requested by the medical practitioner or the county agency		
Interviews with all subjects of the report, including alleged perpetrator – if subject is not able to be interviewed or cannot be located county agency shall document reasonable efforts to interview and reasons why interview could not occur		
(23 Pa. Cons. Stat. § 6368. Investigation of reports.)		
The Pennsylvania Child Welfare Resource Center	Module 2: Identifying Child Abuse and Neglect	

Empower People Lead Organizations Grow Communities




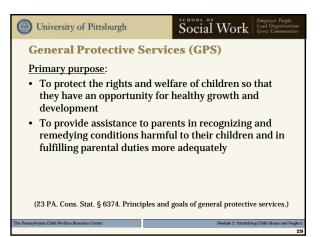


University of Pittsburgh	Social Work   Empayer People   Load Organizations   Grew Communities
<b>Case Status Determination</b>	
1. <u>Unfounded report</u> – a report in which it is determined that there is not substantial evidence to make an indicated report	
2. <u>Indicated report</u> – a report in which it is determined that substantial evidence exists that supports the allegation of abuse	
3. Founded report – a report in which there is a judicial finding that the subject child has been abused	
	(23 Pa. Cons. Stat. § 6303. Definitions.)
The Pennsylvania Child Welfare Resource Center	Module 2: Identifying Child Abuse and Neglect 27

Empower People Lead Organizations Grow Communities

The Pennsylvania Child Welfare Resource Center





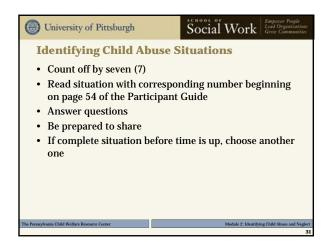
GPS Assessment: Drug and Alcohol Exposed		
Infants		
Perform a safety assessment the child and determine whet general protective services ar	her child protective services or	
<ul> <li>Immediately ensure the safety of the child and see the child immediately if emergency protective custody is required or has been taken, or if it cannot be determined from the report whether emergency custody is needed</li> </ul>		
Physically see the child within 48 hours of receipt of the report		
Contact the parents of the child within 24 hours of receipt of the report		
<ul> <li>Provide or arrange reasonable service to ensure the child is provided with proper parental care, control, and supervision</li> </ul>		
(23 Pa. Cons. Stat. § 6386. Mandatory reporting of children under one year of age.)		
Pennsylvania Child Welfare Resource Center	Module 2: Identifying Child Abuse and Neglect	

Social Work


( University of Pittsburgh

## School of Social Work

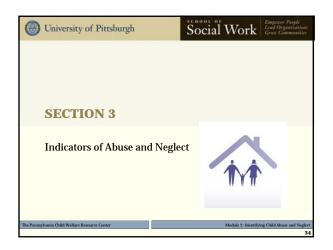
Empower People Lead Organizations Grow Communities

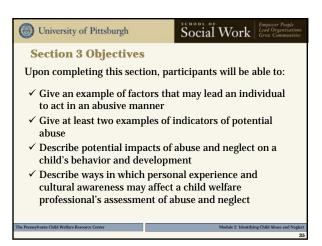


University of Pittsburgh	Social Work Empuzer People Lead Organizations Grew Communities	
Pennsylvania Child Abuse Statistics		
In 2013		
• ChildLine, PA's child abuse hotline, registered 26,944 reports of suspected abuse or neglect		
• 3,425 reports (13%) were substantiated		
• 38 substantiated child fatalities		
$\bullet~$ 53% of all substantiated reports were sexual abuse		
	Department of Public Welfare, 2013	
The Demonstrate Child Welfers Demons Contro	Madula 9, Identifying Child Along and Nortest	



Empower People Lead Organizations Grow Communities





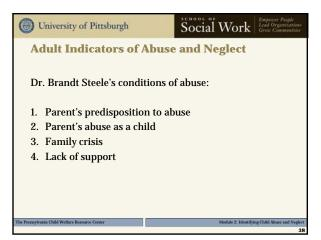
University of Pittsburgh	Social Work Emparer People Lead Organizations Green Communities
Child Indicators of Potential Abuse	
Physical indicators     Behavioral indicators	
The Pennsylvania Child Welfare Resource Center	Module 2: Identifying Child Abuse and Neglect

### SCHOOL OF

### **Social Work**

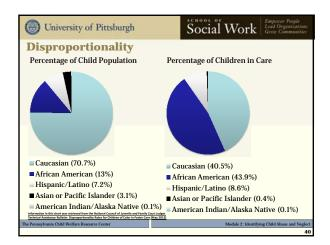
Empower People Lead Organizations Grow Communities






University of Pittsburgh	Social Work Emperer People Lead Organizations Green Communities
Indicators Warning	
There are many behaviors that a child might demonstrate that could indicate that abuse has occurred, or is occurring. An indicator should not be considered in isolation since it may not be the result of abuse; however, some behaviors may provide helpful clues when determining reasonable cause to suspect that abuse has occurred.	
The Pennsylvania Child Welfare Resource Center	Module 2: Identifying Child Abuse and Neglect
	39

Empower People
Lead Organizations
Grow Communities

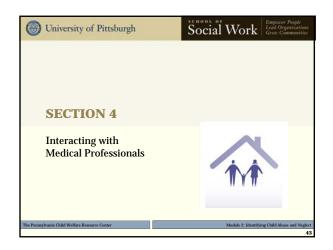


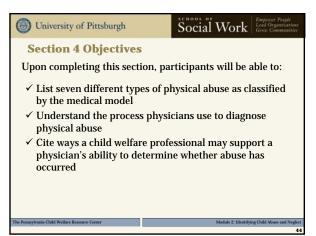




## School of Social Work

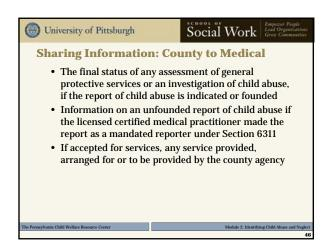
Empower People Lead Organizations Grow Communities

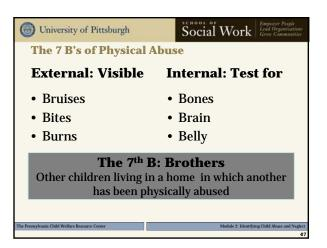




University of Pittsburgh	Social Work	Empawer People Lead Organizations Grow Communities
<b>Sharing Information</b>	n: Medical to County	
	formation known to the lice ng the child's prior and curr	
<ul> <li>Information from a subsequent examination</li> </ul>		
Information regarding treatment of the child		
Relevant medical information regarding any other child in the household, where such information may contribute to the assessment, investigation, or		
provision of services by the county agency to the child or other children in the household		
(23 Pa. Cons. Stat. § 6340.1. Exchange of information.)		
The Pennsylvania Child Welfare Resource Center	Module 2: Identifying	Child Abuse and Neglect
		45

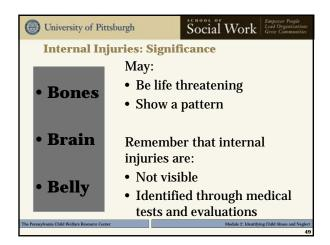
Empower People Lead Organizations Grow Communities





(ii) University of Pitts	burgh	Social Work	Empawer People Lead Organizations Grow Communities
External Injuries: Significance			
<ul><li> Bruises</li><li> Bites</li><li> Burns</li></ul>	<ul><li>Be a v</li><li>Remem</li><li>Most</li><li>They</li></ul>	narker of violence vindow to deeper in ber that: children have at lea may just be part of al childhood	
The Pennsylvania Child Welfare Resource Center		Module 2: Identify	ing Child Abuse and Neglect

Empower People Lead Organizations Grow Communities






University of Pittsburgh	Social Work Emparer People Lead Organizations Grew Communities	
<ul> <li>Bruises and Fractures Activity</li> <li>Assign half the room "bruises" and the other half "fractures"</li> <li>Turn to pages 65 – 66 in the Participant Guide and review information</li> <li>Complete the box in the lower right hand corner of the page</li> <li>Be prepared to share</li> </ul>		
The Pennsylvania Child Welfare Resource Center	Module 2: Identifying Child Abuse and Neglect 51	

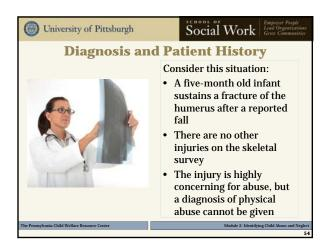
### SCHOOL OF

### **Social Work**

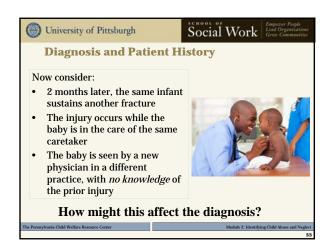
Empower People Lead Organizations Grow Communities







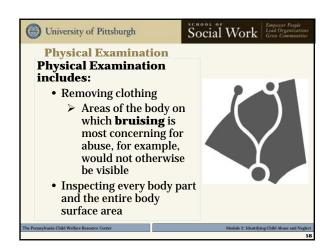
Empower People Lead Organizations Grow Communities




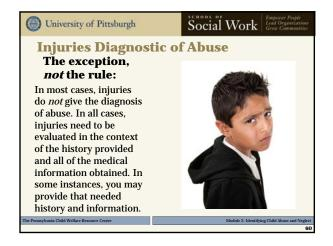


University of Pittsburgh	Social Work Emparer People Lead Organizations Green Communities		
Patient History: How You Can Help			
Usually, injuries cannot be evaluated in isolation. A history of how and when they occurred is essential. If the doctor cannot obtain history from the patient or caregiver, the child welfare professional may assist in several ways:			
<ul> <li>Obtain existing records</li> <li>Share knowledge about child and family</li> <li>Share knowledge about significant events</li> <li>Point out any discrepancies between history shared with physician and facts that have been gathered</li> </ul>	Share supporting observations:     Delay in seeking medical attention     Actions of caregivers     Interview caregiver to obtain history     Medical     Developmental     Interview caregiver about what happened		
The Pennsylvania Child Welfare Resource Center Module 2: Identifying Child Abuse and Neglect			

Empower People Lead Organizations Grow Communities






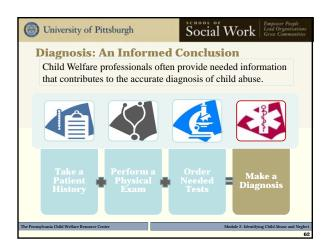


### SCHOOL OF

### **Social Work**

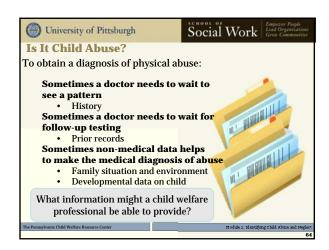
Empower People Lead Organizations Grow Communities

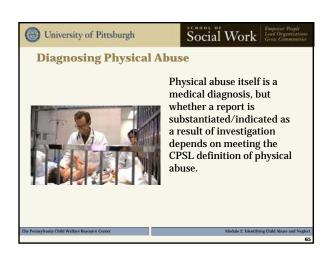


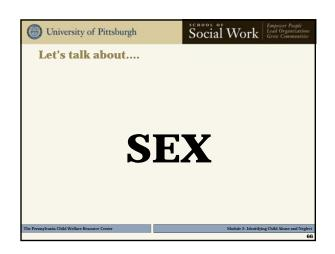


University of Pittsburgh	Social Work Emparer People Lead Organizations Grave Communities
Is It or Is It Not Ph	ysical Abuse?
<ul> <li>In an ideal world, doctors would always be able to say definitively whether or not a child has been abused</li> <li>In the real world, results can be indeterminate</li> <li>In any case, the principal need is to determine how to best ensure the safety of the child</li> </ul>	
The Pennsylvania Child Welfare Resource Center	Module 2: Identifying Child Abuse and Neglect 63

Empower People Lead Organizations Grow Communities

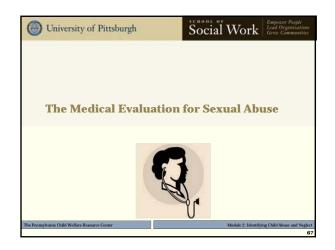









Empower People Lead Organizations Grow Communities







(iii) University	of Pittsburgh	Social Work Empurer People Lead Organizations Grew Communities
	tient History: es the Doctor No	ed to Know?
What can we physically tell happened to the child?	<ul><li>Anal or vagina penetration</li><li>Contact with b fluids</li></ul>	
What are the potential medical outcomes?	• Pregnancy • STDs including HIV/AIDS	
The Pennsylvania Child Welfare	Resource Center	Module 2: Identifying Child Abuse and Neglee

### SCHOOL OF

### **Social Work**

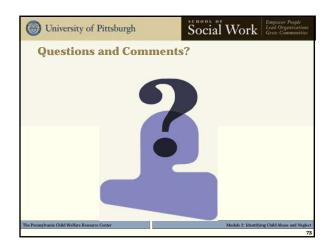
Empower People Lead Organizations Grow Communities




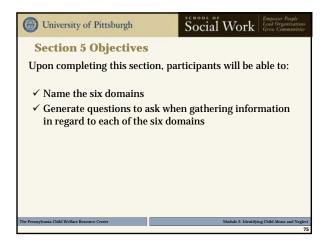


University of Pittsburgh	Social Work Emparer People Lead Organizations Grav Communities
Sexual Abuse Series  Child Welfare Professionals must be certified before working	Please speak with your supervisor about when you should plan to take the Sexual Abuse Certification, which
on sexual abuse cases.	includes:  Overview of Child Sexual Abuse Sexuality of Children Investigative Interviewing in Child Sexual Abuse Cases Working with Juveniles Who Sexually Offend Sexual Abuse Family Reunification
The Pennsylvania Child Welfare Resource Center	Module 2: Identifying Child Abuse and Neglect
	/2

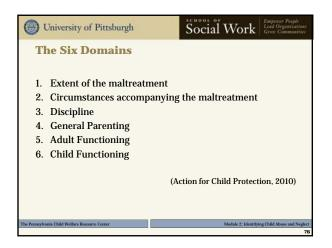
Empower People Lead Organizations Grow Communities

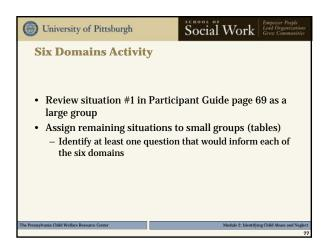







Empower People Lead Organizations Grow Communities

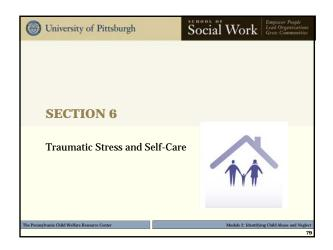


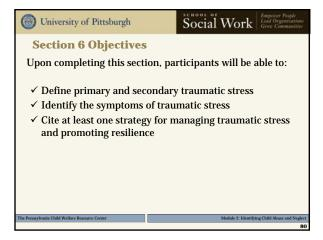




## School of Social Work

Empower People Lead Organizations Grow Communities






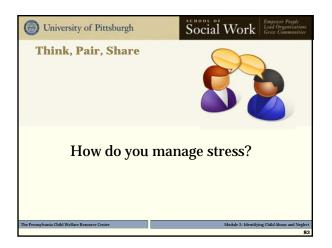
University of Pittsburgh	Social Work Emparer People Lead Organizations Grew Communities
Traumatic Stress	
Primary Traumatic Stress	
Secondary Traumatic Stre	ess
The Pennsylvania Child Welfare Resource Center	Module 2: Identifying Child Abuse and Neglect
	81


### SCHOOL OF

### Social Work

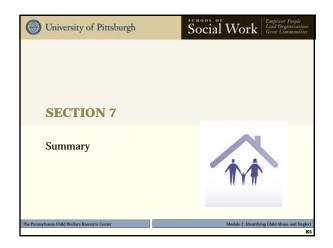
Empower People Lead Organizations Grow Communities

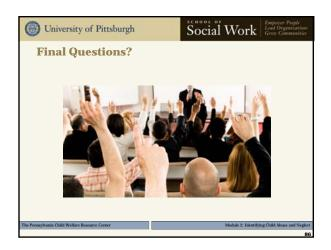






Empower People Lead Organizations Grow Communities

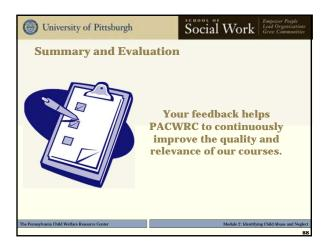




University of Pittsburgh	Social Work Empewer People Lead Organizations Grave Communities		
Learning Objectives			
✓ List the nine phases of casework practice ✓ Reference state law to identify child abuse or neglect			
<ul> <li>Identify potential physical, emotional, and behavioral indicators of child abuse and neglect and their impact on child development and behavior</li> </ul>			
<ul> <li>Identify the medical information that is necessary to make a determination of abuse and methods of documenting this information</li> </ul>			
✓ Use information gathered in the six domains to assist in identifying child abuse and neglect			
✓ Describe at least one strategy for self-care that child welfare professionals can use to cope with stress and exposure to trauma			
The Pennsylvania Child Welfare Resource Center	Module 2: Identifying Child Abuse and Neglect		



Empower People Lead Organizations Grow Communities



 _		